

GUARDIAN SHELTERS

PROTECTING YOUR INVESTMENTS

TECHNOLOGY & DESIGN FOR SERIOUS STORAGE

SIMPLICITY &

STRENGTH FOR

SERIOUS PROTECTION



"THEIR STRUCTURES ARE ENGINEERED TO WITHSTAND ALL MANNERS OF SNOW AND WIND LOADS...THEY ALWAYS STAND BEHIND THEIR PRODUCTS ENSURING A QUALITY GREENHOUSE OR SHELTER"

BILL BARWIG, MASC, ASCT. P. Eng Principal at Neil Engineering Ltd.

GROWING ENVIROMENTS AVALIABLE FOR YOU.

GREENHOUSES ARE MANUFACTURED

BY USING THE BEST MATERIALS WITH THE BEST DESIGNS, BW

TO

BE

THE





COMMERCIAL





BEST

33'6"-BW GUARDIAN SHELTERS

BW GLOBAL PRODUCES SOME OF THE MOST RESPECTED SHELTERS ON THE MARKET.

GUARDIAN Shelters

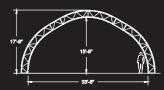
Our wide-span double Roman Trussed GUARDIAN Shelters have heavy duty, 23 ml, U.V. treated, fire-rated tarps, making them the perfect solution for serious storage. They feature CWB 47.1 (welding) and S367 (covering) certification and require minimal maintenance for a whole lot of coverage.

BW GUARDIAN SHELTERS FEATURES

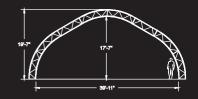
- Solid rod bracing
- Up to 60' interior span
- 23 ml tarp with ratcheted tensioning system
- Door options include large, 18' x 18' roll up entry doors
- Specially designed walls help to withstand harsh weather
- Increased strength square and rectangular tubing is strain hardened for torsional rigidity and provides 27% more steel than round or oval tubing of the same size
- Generation Customizable to your geographical and storage needs
- Highest snow and wind rating in it's class
- Hanufactured locally and shipped direct for fast delivery times

MAX SPECS

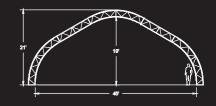
- 64' Exterior Span
- 60' Interior Span
- 24" Deep Trusses
- Custom Lengths Available



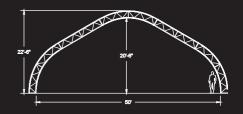
40'-BW GUARDIAN SHELTERS



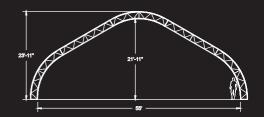
45'-BW GUARDIAN SHELTERS



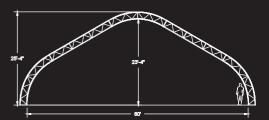
50'-BW GUARDIAN SHELTERS



55'-BW GUARDIAN SHELTERS



60'-BW GUARDIAN SHELTERS



OUR MISSION IS TO BE A LEADING PROVIDER

OF SOLUTIONS FOR THE GLOBAL ISSUES OF FOOD AND WATER. BW GLOBAL WORKS TO ENHANCE CONTROLLED ENVIRONMENT AGRICULTURE THROUGH NEW TECHNOLOGY, REFINED DESIGNS, AND IMPROVED THINKING.

*FREE ISOMETRIC RENDERINGS INCLUDED!

We'll help find precisely what you need to fit your property and production rates. Dimensions and clearances provided pre-purchase.

WANT ANSWERS?

Contact our team at **1.877.856.1303** or visit us at www.bw-global.com

BW GLOBAL

GREEN HOUSES & SHELTERS